excite^{osa}

User Guide

IMPORTANT SAFEGUARDS: READ ALL INSTRUCTIONS BEFORE USE

Contents

mportant safeguards	. 3
Nhat's in the box?	. 6
ntended use	. 8
eXciteOSA smartphone application	. 8
Jsing your eXciteOSA with a smartphone application	12
My eXciteOSA phone application	14
Frequency of usage	18
Charging the control unit	18
Storing & travelling with your eXciteOSA	19
Nashing	19
Settings	20
Frequently asked questions	22
Trouble shooting	25
eXciteOSA system, operational requirements	26
eXciteOSA system, transport and storage requirements	26
Symbols used	28
Specifications	29
Declarations	32
Table A: Representative output with varying loads	34

Important safeguards

READ ALL INSTRUCTIONS BEFORE USE.

(for latest User Guide, please refer to https://exciteosa.com)

WARNINGS

To avoid the risk of electrocution, burns, fire or physical injury:

- The device is only to be used while awake. It should not be used while sleeping.
- Only the supplied products should be used together. Do not use attachments other than those recommended by the manufacturer.
- Discontinue use if the product appears damaged in any way.
- Never attach the Mouthpiece directly to a charging source other than the control unit provided.
- This device should only be charged using the USB Cable provided.
- Do not operate in close proximity (e.g. 3.4 feet) to a shortwave or microwave unit as other Electromagnetic equipment may produce instability in the simulator output.
- Always keep the Control Unit away from water.
- Unplug the Control Unit immediately if it falls into water.
- Never use a damaged USB Cable to charge the Control Unit.
- This product contains no user serviceable parts. Refer to "Warranty" and "Trouble Shooting" if appliance no longer works as expected.
- The device is only to be used as specified in this document.

READ ALL INSTRUCTIONS BEFORE USE.

WARNINGS

To avoid the risk of physical injury:

- This device should not be used by persons:
 - children (under 18 years of age)
- eXciteOSA should be kept away from children and pets (choking hazard and electrical hazard).
- eXciteOSA to be used in a home or healthcare environment (or equivalent).
- eXciteOSA is a single person device and should not be shared or used by other individuals.
- Do not use eXciteOSA when driving a vehicle or operating machinery and other equipment.
- When charging the device, keep away from all liquids.
- No modification of this device is allowed. Do not try to alter, trim or change any components of the device.
- The silicon on the Mouthpiece must be intact before use. If there is any breach of the silicon (including electrodes) **DO NOT USE THE MOUTHPIECE**.

READ ALL INSTRUCTIONS BEFORE USE.

CONTRAINDICATIONS Do not Use eXciteOSA if:

- you are pregnant or maybe pregnant
- you have a pace maker or implanted electrodes
- you have dental braces or jewellery in your mouth.
- you are suffering from mouth ulceration or recent dental work.
- having or suspecting of having obstructive sleep apnoea with AHI greater than 15.

Safety and effectiveness in the above conditions have not been established.

PRECAUTIONS Consult your Doctor/Dentist if:

- you have gum disease or have bleeding from your gums or other oral conditions.
- you experience pain, numbness or bleeding after using this product.
- you have any nose, throat conditions and previous oral surgery
- you have any medical conditions
 - Facial skeletal abnormalities
 - Obesity (BMI > 35)

This device should not be used:

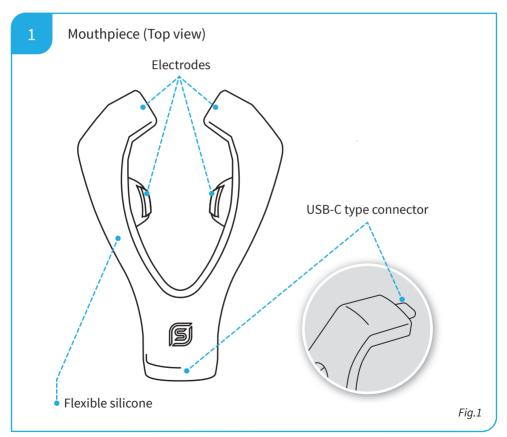
- while asleep (device only to be used when **awake**)
- in contact with your head, neck, spine, chest, eyes, ears or any other parts of the body other than inside the mouth as instructed.

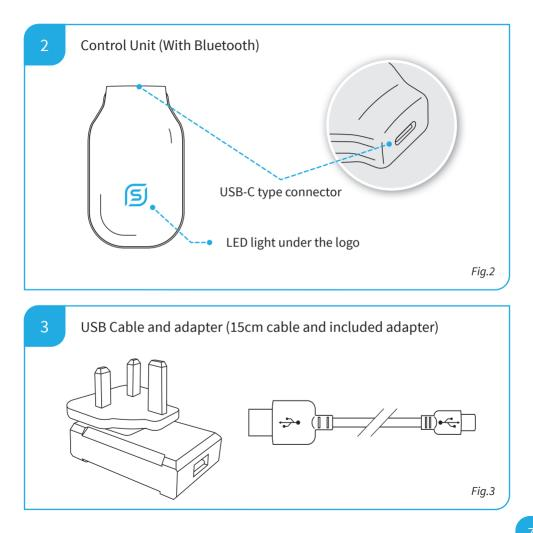
Adverse Reactions:

- · accumulation of saliva
- tingling sensation on tongue

What's in the box?

eXciteOSA package includes:





Intended use

eXciteOSA is intended for the reduction of snoring and obstructive sleep apnoea by strengthening tongue muscles via electrical muscle stimulation.

INDICATIONS FOR USE: eXciteOSA is indicated for use to reduce snoring and mild sleep apnoea (AHI<15) for patients that are 18 years or older.

eXciteOSA smartphone application

eXciteOSA device can be controlled by eXciteOSA Smartphone application. Smartphone application can be downloaded from App Store (Apple iOS) or Play Store (Google Android).

LOG IN & SIGN UP

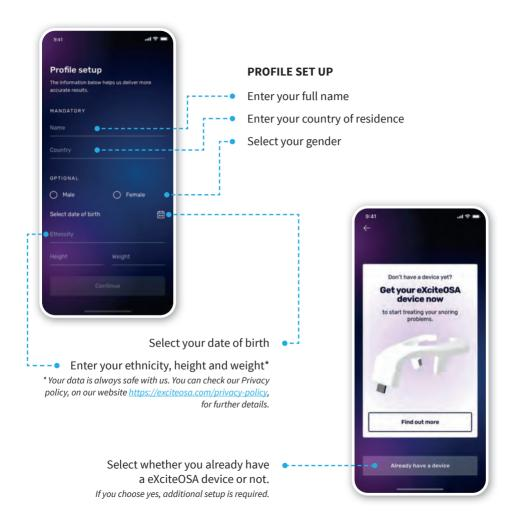
The log in & sign up section allows you to authenticate or create an account.

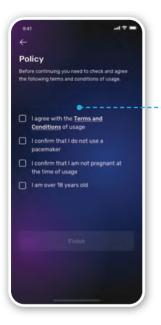
SIGN UP

- Enter the e-mail you want to register with
- Enter a secure password (minimum 6 characters)
- If you are already registered you can login here
- You can sign up with one of these services (this will require authentication on the appropriate external service)









POLICY

There are a number of terms you have to agree to in order to use the eXciteOSA device with the mobile app.

First, make sure you read the Terms and Conditions page, and agree with them.

Next, please confirm that you do not use a pacemaker and that you are not pregnant. It is very important that none of these apply to you as the eXciteOSA device can interfere with your pacemaker or with your baby's development.

Also, you have to be a legal adult.



LOG IN

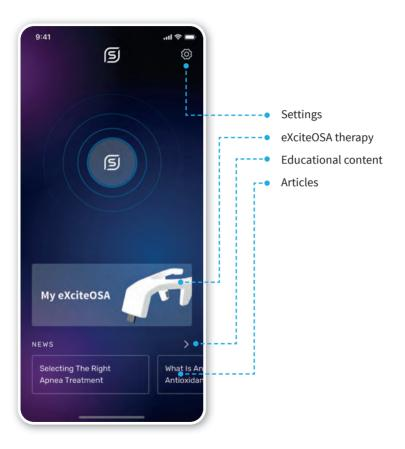
Enter your registered e-mail and password

If you forgot your password, tap here. You will receive an e-mail with further instructions.

You can log in with one of these services (this will require authentication on the appropriate external service)

THE DASHBOARD

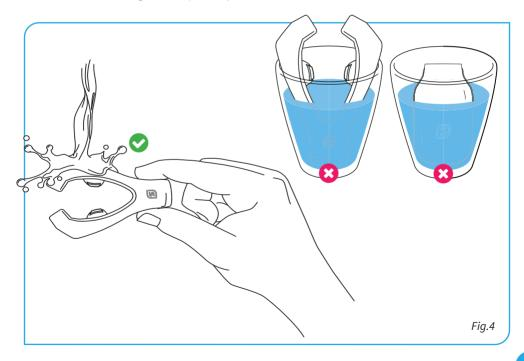
The dashboard is the main screen of the app where all the features are available from.

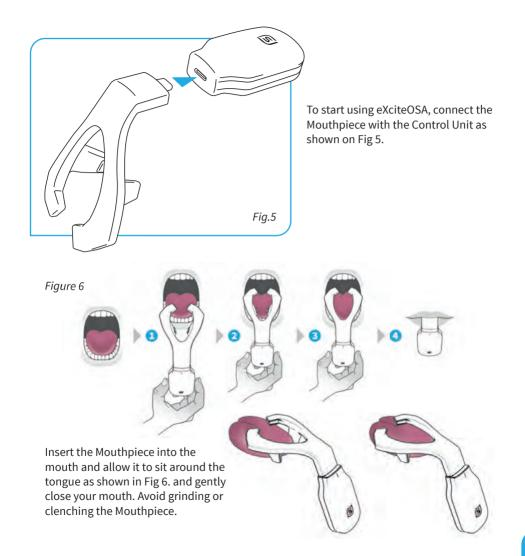


Using your eXciteOSA with a smartphone application

Before starting your therapy be sure to: check the silicon on the Mouthpiece is not cracked or broken before use. If there is any evidence of damage to the silicon - **DO NOT USE THE MOUTHPIECE**.

Before use, wash the Mouthpiece with cold and running potable tap water as shown in Fig 4. Avoid water reaching the USB port. Dry with clean towel.





My eXciteOSA phone application

My eXciteOSA is the place where you can start your eXciteOSA therapy or add your device.



This screen will appear if you haven't already added a device.

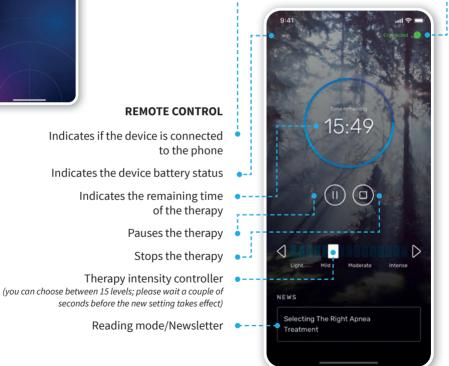
In order for the eXciteOSA device to work, you need to allow Bluetooth connection. For iOS 13 or above you need to manually allow Bluetooth permission.

Before starting your therapy be sure to: check your device for cracks or broken parts, connect the controller to the mouthpiece, insert the mouthpiece into the mouth.



CONNECT

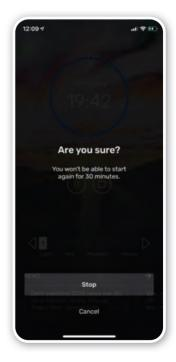
In order to start the therapy, you need to pair your phone with the control unit. Please make sure that the control unit is close to your phone.





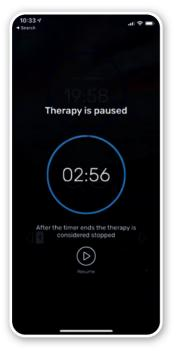
COUNTDOWN

After pairing your eXciteOSA device with your mobile phone, your therapy will start with a countdown from 3 to 1 before initiating the actual therapy.




STOP THERAPY

Therapy can be stopped at any time but due to safety reasons it can only be restarted after 30 minutes after the device has been stopped or the therapy has ended. Keep this in mind when stopping the therapy.



PAUSE THERAPY

Therapy can be paused at any time. It can be paused only for 3 minutes. After the 3 minutes have passed the therapy is considered stopped and can only be restarted after 30 minutes.



SET A REMINDER

You can set a reminder at a specific time each day, so that you don't miss your therapy.

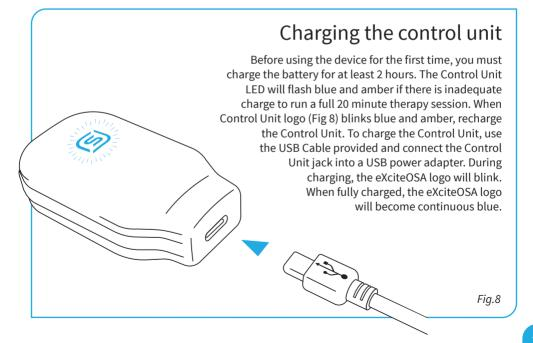
END OF THERAPY SESSION

Therapy can be paused at any time. It can be paused only for 3 minutes. After the 3 minutes have passed the therapy is considered stopped and can only be restarted after 30 minutes.

Frequency of usage

It is recommended you use eXciteOSA once daily for a continuous 20 minutes. It can take up to 6 weeks of daily therapy before you will gain the desired improvement in your snoring. Once the desired results are achieved, it is recommended to have a once a week regular maintenance regime. eXciteOSA can be used long term. This is comparable to maintaining your physical fitness by undertaking regular exercise.

You are recommended to replace the Mouthpiece after **three months** of first use, which includes the maintenance period.



Storing & travelling with your eXciteOSA

MOUTHPIECE

Once the Mouthpiece has been washed in potable tap water and dried, it can be stored in its storage stand. The Mouthpiece is packaged in a removal stand which can be used for storage or regular stand for the Mouthpiece.

CONTROL UNIT

The Control Unit must be kept dry throughout its use and storage. After use, store in a dry environment or the storage box. If you plan to travel with your eXciteOSA, place each unit in its original packaging to protect during transportation.

Washing

MOUTHPIECE

The Mouthpiece should be washed before and after each use. Use potable, running tap water to wash the Mouthpiece. Dry with a clean towel and store in a dry place. **DO NOT** wash with alcohol based cleaning solutions.

CONTROL UNIT

Wipe the Control Unit surface with a damp cloth or antiseptic wipe once a week. **DO NOT** immerse the Control Unit in water or cleaning solutions. Always store the Control Unit in a dry place.

Settings

Manage all of your settings from a single place.



SEE/EDIT PROFILE

Change any of the data already provided and then tap 'Save', to save your changes.



FAQ

Check the Frequented Asked Questions to see answers for your problems.

11:44 +	- 4 Y E
FAQ	
Why do I snore?	
Is snoring dangerous?	
Do I have sleep apnea?	
How can I reduce my shoring?	
What should I expect in a Snoozeal box?	
How does Snoozeal device work?	
What time of the day should I use the Snoozeal device?	

REPORT A PROBLEM

Did anything go wrong with the app or the device? Describe the problem and let us know. We'll try to solve it and take the appropriate measures.



NOTIFICATIONS

Change the time of your notifications. Enable or disable them, so that you can have a smoother experience.



Frequently asked questions

Why do I snore?

Snoring is caused by vibration of the structures of the throat during sleep. When you sleep, the muscles of the throat relax and partially collapse. The narrowest parts of the throat can then create turbulence of the air flowing through your throat which makes the snoring sound

You're more likely to snore if you:

· are overweight

• drink too much alcohol

smoke

• sleep on your back

Is snoring dangerous?

It has been shown that Snoring affects sleep quality of the snorer and partner. It is important to note that snoring may just be the tip of the iceberg. Although snoring per say does not damage your health, Snoring can be a clue to a more serious condition called obstructive sleep apnoea (intermittent complete blockage of breathing during sleep).

Do I have sleep apnoea?

Sleep apnoea is a serious health condition associated with health problems like high blood pressure and increased risks of heart attack, stroke, or death. It is often associated with day time sleepiness and your partner may notice you breath hold or stop breathing in the night.

If you have these symptoms or are concerned you may have the condition, please refer to your doctor.

How does eXciteOSA device work?

The eXciteOSA device will deliver small electric currents through the Mouthpiece to your tongue, this will stimulate the tongue muscle and improve its tone. The improved tone of the tongue muscle will help in keeping the breathing passage open during your sleep and reduce the vibration of the throat region.

How soon do I see the result with eXciteOSA?

You should notice an improvement in your snoring within 4 weeks. This is dependent upon adherence to the recommended therapy programme of one 20 minute session daily. Although you may see improvement within 4 weeks, we recommend you finish the 6 week therapy period to ensure you gain the optimal improvement possible.

At what level should I start and what is the optimum level for my therapy?

The intensity always starts at level 1; it is recommended that you increase the intensity to a level that is comfortable for you for each therapy session. The therapy changes frequencies at 5 minute intervals. At these intervals the stimulation will automatically drop in intensity for comfort. If you feel any discomfort or lack of stimulation, then the intensity can be reduced or increased accordingly. Over the duration of the recommended therapy programme you will notice that your tolerance levels will increase, and you can go up in intensity comfortably. It is important to avoid increasing the intensity to beyond comfortable level, as higher intensity will not lead to additional improvement.

What should I expect during and after my therapy?

During the therapy you should experience a tingling sensation on the tongue and tongue muscle contractions. As the intensity is increased the muscle contraction will get stronger. Please remember to set the intensity at a level that is comfortable for you. Increasing the intensity beyond comfortable level will not improve the outcome of the therapy session. It may become an uncomfortable sensation.

What time of the day should I use the eXciteOSA device?

The eXciteOSA can be used anytime during the day, but it is recommended to be used before you go to sleep at night.

Trouble shooting

The Control Unit powers up but the Mouthpiece does not work:

- Check the Control Unit has adequate power to run a 20 minutes therapy session
- Check there is no fluid ingress within the USB connector
- Check there is no damage to the mini USB connector
- Check there is no damage to the Mouthpiece
- If the above steps have been implemented, then contact the eXciteOSA's Help/Support team

eXciteOSA system, operational requirements

Temperature +41°F to +104°F (+5°C to +40°C) Humidity 15% to 90% Atmospheric Pressure 10.15 psi to 15.37 psi (70 kPa to 106 kPa) Operational life is 3 years.

eXciteOSA system, transport and storage requirements

Temperature -13°F to +158°F (-25°C to +70°C) Up to 90% Atmospheric Pressure 10.15 psi to 15.37 psi (70 kPa to 106 kPa) When the device is exposed to extreme temperatures, please wait at least 60 minutes before attempting to use the device.

DISPOSAL

Please return the products to your supplier for disposal. The Control Unit contains a rechargeable battery and should not be disposed in general waste.

FAULTS & REPAIRS

eXciteOSA should be used in accordance with this User Guide above and with the approved accessories and contains no user serviceable parts. Do not try to repair, alter or change the components of the three individual units of the eXciteOSA, as this will invalidate your warranty. If the Mouthpiece or Control Unit is not functional due to wear and tear, it will not be covered by the warranty. The Mouthpiece is recommended to be replaced after 3 months of first use.

WARRANTY

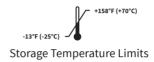
Signifier Medical Technologies Ltd. provides a warranty to the original purchaser confirming the product will be free from defects in the material, components and workmanship for a period of 3 months for the Mouthpiece and 1 year (Control Unit only) from the date of purchase. For valid warranty claims, the user may return after authorisation, the eXciteOSA directly to the local eXciteOSA contact or Signifier Medical Technologies Ltd. eXciteOSA warranty does not include any misuse or abuse such as dropping or immersing the Control Unit in water or other liquid substance or tampering with the unit or normal wear and tear. Any evidence of tampering will void the warranty. This warranty does not apply to "wear and tear" that would occur with usage.

CUSTOMER SERVICE

Please contact your local Signifier Medical Technologies contact for any warranty returns. Your invoice of purchase should state the name and the contact details of your local Signifier Medical Technologies contact. For assistance in setting up, using or maintaining the unit, or to report unexpected operation or events please contact Signifier Medical Technologies customer service.

Symbols used







Catalogue number



Serial number



Manufacturer



Date of manufacture





Non Sterile



Type BF applied part



WEE directive

	Control Unit	Mouthpiece				
Colour	White and Blue	White and Grey				
Packaging	eXciteOSA is packed in a protective box package					
Power source	Rechargeable 100mAh LiPo cell	N/A				
Max output voltage	32.4 V Output varies with impedance (see Table A on page ??) 70mA					
Max output current	70mA Output varies with impedance (see Table A on page ??)					
Output signal	100us/phase (Bi-Phasic output) Up to 20 Hz					
Operating temperature	From +41°F to +104°F (+5°C to +40°C)					
Storage temperature	-13°F to +158°F (-25°C to +70°C)					
Atmospheric Pressure Range	10.15 psi to 15.37	psi (70 kPa to 106 kPa)				
Humidity	Relative Humidity 20% to 85% Relative Humidity up to 100%					
Degree of Protection	(IP 44 - Protection protected agair IP42 - Protection protected agair IP 64 - Mouthpiece (Protection	Unit (IP44) ist objects > 1 ml and splashing water, ist objects > 1 ml and dripping water) against dust and splashing water) t dust and temporary immersion in water)				
Mode of operation	ON/OFF					

Specifications





Radio Frequency Information	Control Unit
Frequency Band Of Reception	2.4 GHz to 2.48 GHZ
The Bandwidth of The Receiving Section in Those Bands	2 MHz
Effective Radiated Power	up to 3.5 dBm

IEC 60601-1-2:2014 (EDITION 4) / EN 60601-1-2:2015 (Home healthcare environment)

Standard	Category			
CISPR 11 / EN 55011	Emissions	Radiated Emissions (30 - 1000 MHz)	Class B	
CISPR 11 / EN 55011	Emissions	Conducted Emissions	N/A	
IEC/EN 61000-3-2	Emissions	Harmonic Current Emissions	N/A	
IEC/EN 61000-3-3	Emissions	Voltage Fluctuations and Flicker	N/A	
RTCA/DO160G	Emissions	Radiated Emissions (100 MHz - 6 GHz)	Section 21 Category M	
ANSI C63.4, FCC CRF 15.209 / ICES-003	Emissions	Radiated Emissions (30 MHz - 12.5 GHz)	Class B	
IEC/EN 61000-4-2	Immunity	Electrostatic Discharge Immunity	Air: 2,4,8,15kV. Contact: 8kV	
IEC/EN 61000-4-3	Immunity	Radiated RF Immunity	10 V/m: 80 MHz to 2.7 GHz. 3 V/m: 2.7 GHz to 6 GHz	
IEC/EN 61000-4-3 / IEC/EN 61000-4-39	61000-4-3 / IEC/EN 61000-4-39 Immunity Immunity to Proximity fields from RF wireless communications equipment			
			385 MHz 450 MHz 710, 745, 780 MHz 810, 870, 930 MHz 1720, 1845, 1970, 2450 MHz 5240, 5500, 5785 MHz	27 V/m 28 V/m 9 V/m 28 V/m 28 V/m 9 V/m
IEC/EN 61000-4-4	Immunity	Electrical Fast Transients Immunity	N/A	
IEC/EN 61000-4-5	Immunity	Voltage Surge Immunity	N/A	
IEC/EN 61000-4-6	Immunity	Conducted RF Immunity	N/A	
IEC/EN 61000-4-8	Immunity	Power Frequency Magnetic Field Immunity	N/A	
IEC/EN 61000-4-11	Immunity	Voltage Dips and Short Interruptions Immur	nity	
			100 % reduction for Half Cycle 30 % reduction for 25/30 Cycle 100 % reduction for 1 Cycle >95 % reduction for 250/300 C	es

WARNING:

- Use of this equipment adjacent to or stacked with other equipment should be avoided because it could result in improper operation. If such use is necessary, this equipment and the other equipment should be observed to verify that they are operating normally.
- Use of accessories, transducers and cables other than those specified or provided by the manufacturer of this equipment could result in increased electromagnetic emissions or decreased electromagnetic immunity of this equipment and result in improper operation.
- Portable RF communications equipment (including peripherals such as antenna cables and external antennas) should be used no closer than 30 cm (12 inches) to any part of the eXciteOSA System, including cables specified by the manufacturer. Otherwise, degradation of the performance of this equipment could result.

If the eXciteOSA system is exposed to EM disturbance, there should not be any loss or degradation to performance. However the performance should be monitored for the accuracy of waveform.

Declarations

FOR USA

FCC warning statement: This device complies with Part 15 of the FCC Rules.

- Operation is subject to the following two conditions:
 - 1. This device may not cause harmful interference, and
 - 2. This device must accept any interference received, including interference that may cause undesired operation.
- This equipment complies with FCC radiation exposure limits set forth for an uncontrolled environment. End users must follow the specific operating instructions for satisfying RF exposure compliance. This transmitter must not be co-located or operating in conjunction with any other antenna or transmitter.
- Changes or modifications not expressly approved by the party responsible for compliance could void the user's authority to operate the equipment

FOR CANADA

"This device complies with Industry Canada's licence-exempt RSSs. Operation is subject to the following two conditions:

- 1. This device may not cause interference; and
- 2. This device must accept any interference, including interference that may cause undesired operation of the device."

Please see Section 8.4 of RSS-Gen Issue 4 for further information.

Signifier Medical Technologies Limited

The Triangle, 6th Floor, Hammersmith Grove, Hammersmith, London, W6 0LG, UK

> Email: info@signifiermedical.com www.exciteosa.com

Distributed in the USA by

Signifier Medical Technologies LLC 175 Highland Avenue Needham MA 02492

+1844 MILDOSA (+1844 645 3672)

This product is Manufactured by Signifier Medical Technologies

in compliance with Medical Device Standards and Quality Standards: ISO 13485:2016

Table A: Representative output with varying loads

Mouthpiece load	900 (Dhm	500 (Dhm	338 (Dhm
Therapy level	Measured Voltage (V)	Calculated current (mA)	Measured Voltage (V)	Calculated current (mA)	Measured Voltage (V)	Calculated current (mA)
1	2.21	2.46	1.67	3.34	1.34	3.96
2	4.6	5.11	3.46	6.92	2.59	7.66
3	6.7	7.44	5.31	10.62	3.74	11.07
4	8.06	8.96	6.91	13.82	5.6	16.57
5	10.9	12.11	9.1	18.2	6.6	19.53
6	12.6	14	10.7	21.4	7.8	23.08
7	14.7	16.33	12.3	24.6	9.1	26.92
8	17.3	19.22	14.1	28.2	10.4	30.77
9	19.5	21.67	17.9	35.8	11.4	33.73
10	21.4	23.78	20.2	40.4	12.5	36.98
11	23.4	26	21.8	43.6	13.8	40.83
12	25.3	28.11	23.7	47.4	15.2	44.97
13	27.2	30.22	25	50	16.5	48.82
14	28.8	32	26.6	53.2	17.3	51.18
15	29.8	33.11	28.5	57	19.8	58.58





User Guide English: 045300003 Dated January 2021